


			_
			_
		<u></u>	
	 		_
-			



•

•

•

•

•

•

•

•

•

•

Le rning Outco es ost progr s wi h ve u tip e outco es)	Assess ent Too e g portfo ios ru rics e s)	T rget Criteri desired progr eve chieve ent)	Resu ts	An ysis

•			
•			
•			

•		

•

•


0

•

•

•

1.




	2	


2.

		1		
I	1		1	

		2
		٨.











Fiscal Year (summer-fall-spring sequence) 2012 2013 2014 Rolling 5 FY average 2010-2014 2011-2015 2012-2016 nts



